


DRAYTON MONITORING DATA

To the 31st December 2016



Real Mining. Real People. Real Difference.



DRAYTON MONITORING REPORT DECEMBER 2016

Drayton Mine (Drayton) is part of Anglo American's business. This report
has been compiled to present monthly environmental monitoring data for
Drayton. Results are reported in accordance with reporting requirements for
Environment Protection Licence (EPL) 1323 held by the licensee Anglo
Coal (Drayton Management) Pty Limited. This report complies with Section
66(6) of the *Protection of the Environment Operations Act 1997*.

COMPLAINTS SUMMARY

December 2016

No complaints were received during December 2016

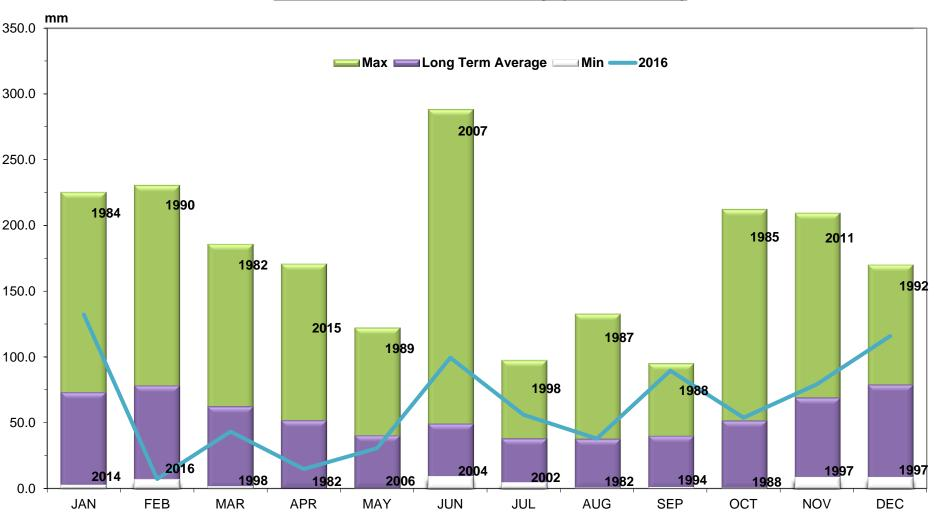
Licensee: Anglo Coal (Drayton Management) Pty Limited

EPL 1323

Date Published: 16/01/2017

RAINFALL

Rainfall Pattern and History (1981 - 2016)



AIR QUALITY MONITORING POINT 1 (EPL 1323)

Particulates – Deposited Matter (Antiene)

| Period | Sample | Insoluble Solids | Annual Mean | Annual Mean Limit | Unit |
|--------|--------|------------------|-------------|-------------------|------------|
| Dec-16 | 2197 | 3.1 | 2.9 | 4 | g/m2/month |
| Dec-16 | 2230 | 3.3 | 2.0 | 4 | g/m2/month |
| Dec-16 | 2157 | 3.1 | 2.1 | 4 | g/m2/month |
| Dec-16 | 2208 | 2.2 | 1.5 | 4 | g/m2/month |
| Dec-16 | 2247 | 2.2 | 1.8 | 4 | g/m2/month |
| Dec-16 | 2235 | 2.8 | 2.0 | 4 | g/m2/month |
| Dec-16 | 2175 | 2.8 | 2.0 | 4 | g/m2/month |
| Dec-16 | 2130 | 2.9 | 2.2 | 4 | g/m2/month |

| Number of samples | 8 |
|-------------------|-----|
| Minimum | 2.2 |
| Mean | 2.8 |
| Maximum | 3.3 |

Depositional Dust: Particulates – Deposited Matter

Limit not stated on the EPL

Date Sampled: 29/12/2016

Date Obtained: 11/01/2017

Date Published: 16/01/2017

Licensee: Anglo Coal (Drayton Management) Pty Limited

EPL 1323

Monitoring Frequency: Monthly

AIR QUALITY MONITORING POINT 2 (EPL 1323)

Total Suspended Particulates (Lot 22 Antiene) – High Volume Air Sampler (HVAS)

| Date | Sample | TSP | Annual Mean | Annual Mean Limit | Unit |
|-----------|--------|-----|--------------------|-------------------|-------|
| 01-Dec-16 | Lot 22 | 60 | 49.4 | 90 | μg/m3 |
| 07-Dec-16 | Lot 22 | 31 | 48.5 | 90 | μg/m3 |
| 13-Dec-16 | Lot 22 | 124 | 49.0 | 90 | μg/m3 |
| 19-Dec-16 | Lot 22 | 48 | 48.6 | 90 | μg/m3 |
| 25-Dec-16 | Lot 22 | 30 | 48.7 | 90 | μg/m3 |
| 31-Dec-16 | Lot 22 | 72 | 49 | 90 | μg/m3 |

| Number of samples | 6 |
|-------------------|-----|
| Minimum | 30 |
| Mean | 61 |
| Maximum | 124 |

TSP: Total Suspended Particulates

Date Sampled: As listed above

Date Obtained: 11/01/2016

Date Published: 16/01/2017

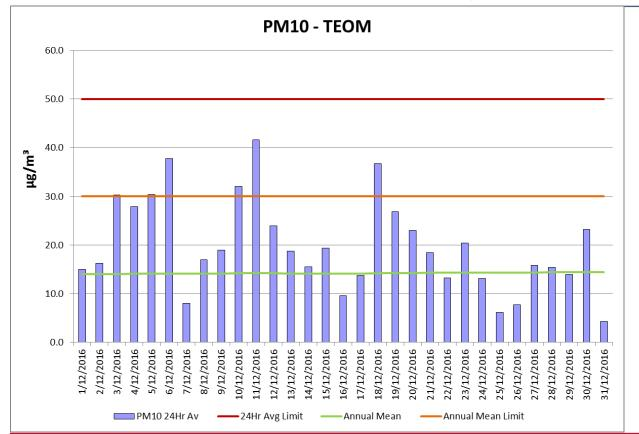
Licensee: Anglo Coal (Drayton Management) Pty Limited

EPL 1323

Monitoring Frequency: Every 6 days

AIR QUALITY MONITORING POINT 4 (EPL 1323)

PM10 (Lot 9 ANTIENE) – Tapered Element Oscillating Microbalance (TEOM)



| Number of samples | 31 |
|-------------------|------|
| Number of samples | 21 |
| Minimum | 4.3 |
| Mean | 19.8 |
| Maximum | 41.6 |

Date Sampled: Daily average Date Published: 16/01/2017

Licensee: Anglo Coal (Drayton Management) Pty Limited

EPL 1323

Monitoring Frequency: Continuous

PM10: Particulate matter less than 10 microns diameter

BLASTING SUMMARY

Blast overpressure (noise) and vibration

No blasts were conducted during December 2016

Date Sampled: As listed above Licensee: Anglo Coal (Drayton Management) Pty Limited

Date Obtained: Monthly summary EPL 1323

Date Published: 16/01/2017 Monitoring Frequency: Event



THANK YOU